

Radio

Merit Badge Workbook



This workbook can help you but you still need to read the merit badge pamphlet.

This Workbook can help you organize your thoughts as you prepare to meet with your merit badge counselor. You still must satisfy your counselor that you can demonstrate each skill and have learned the information. You should use the work space provided for each requirement to keep track of which requirements have been completed, and to make notes for discussing the item with your counselor, not for providing full and complete answers.

If a requirement says that you must take an action using words such as "discuss", "show", "tell", "explain", "demonstrate", "identify", etc, that is what you must do.

Merit Badge Counselors may not require the use of this or any similar workbooks.

No one may add or subtract from the official requirements found in Boy Scout Requirements (Pub. 33216 – SKU 637685).

	The requirements were last issued or revised in 2017	 This workbook was updated in <u>January 2017</u>. 		
Scout's Na	ame:	Unit:		
Counselor	's Name:	Counselor's Phone No.:		
Cor	http://www.USScouts.Org Please submit errors, omissions, comments or suggestion mments or suggestions for changes to the requirements for the			
. Expla	in what radio is.			
	discuss the following:	P		
a	. The differences between broadcast radio and hobby	radio.		

Workbook © Copyright 2017 - U.S. Scouting Service Project, Inc. - All Rights Reserved Requirements © Copyright, Boy Scouts of America (Used with permission.)

This workbook may be reproduced and used locally by Scouts and Scouters for purposes consistent with the programs of the Boy Scouts of America (BSA), the World Organization of the Scout Movement (WOSM) or other Scouting and Guiding Organizations.

However it may NOT be used or reproduced for electronic redistribution or for commercial or other non-Scouting purposes without the express permission of the U. S. Scouting Service Project, Inc. (USSSP).


b.	The differences	between	broadcasting	and two-way	y communications
∼.	1110 01110101000	201110011	D. Caacacan ig	ana	,

C	Radio call signs and how they are used in broadcast radio and amateur radio.
0.	Tradio call signs and now they are used in broadcast radio and amateur radio.

Ч	The phonetic	· alnhahet a	and how it	is used to	communicate	clearly

2. Do the following:

a. Sketch a diagram showing how radio waves travel locally and around the world.



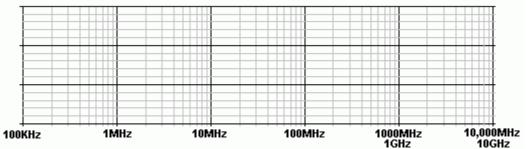
Radio		Scout's Name:
	b.	Explain how the broadcast radio stations, WWV and WWVH can be used to help determine what you will hear when you listen to a shortwave radio?

Explain the difference	ce between adistant (DX) and a local station.
DX	
Local	
Discuss what the Fe	ederal Communication Commission (FCC) does and how it is different from the International Union.
FCC:	
International	
Telecommunication Union:	
Union:	

C.

d.

- 3. Do the following:
 - a. Draw a chart of the electromagnetic spectrum covering 300 kilohertz (kHz) to 3000 megahertz (MHz).
 - b. Label the MF, HF, VHF, UHF, and microwave portions of the spectrum on your diagram.
 - c. Locate on your chart at least eight radio services such as AM and FM commercial broadcast, citizens band (CB), television, amateur radio (at least four amateur radio bands), and public service (police and fire).



100KHz Explain how radio waves carry information. Include in your explanation: transceiver, transmitter, receiver, amplifier, and antenna. Transceiver: Transmitter: Receiver: Amplifier:

C.	Discuss how inf wave (CW) Mor	formation is sent when using amplitude modulation (AM), frequency modulation (FM), continuous rse Code transmission, single sideband (SSB) transmission, and digital transmission.
	Amplitude modulation (AM:	
	(/ tivi.	
	Frequency	
	modulation (FM),	
	Continuous wave (CW)	
	Morse Code transmission	
	1131111351011	
	Single	
	sideband	
	(SSB) transmission	
	Digital	
	transmission.	
d.	Explain how NC	DAA Weather Radio (NWR) can alert you to danger.

	d.	Explain how cellular telephon	es work. Identify their benefits and limitations in an emergency.
6.	explain to outlets, a	the safety precautions for worl and antenna systems.	king with radio gear, including the concept of grounding for direct current circuits, power
	Genera	safety precautions:	
	Ground	ng for direct current circuits:	
	_		
	Ground	ng for Power outlets:	
	Groundi	ng for antenna systems:	
	Ground	ng ior antenna systems.	

Radio

Scout's Name: _____

Ra	dio	Scout's Name:
7.		nstallation (an amateur radio station, broadcast station, or public communications center, for example) approved your counselor.
	Discuss what maintain the	types of equipment you saw in use, how it was used, what types of licenses are required to operate and equipment, and the purpose of the station.
	Equipment:	
	Licenses:	
	Purpose:	
8.	Find out abou	t three career opportunities in radio.
	1.	
	2. 3.	
		find out the education, training, and experience required for this profession.
	Career:	
	Education:	
	Training:	

Rad	dio	Scout's Name:
	Experience:	
	-	
	-	
	Discuss this wi	ith your counselor, and explain why this profession might interest you.
9.	Do ONE of the	e following: (a OR b OR c OR d)
	a. Amat	teur Radio
	1	. Tell why the FCC has an amateur radio service.
		Describe some of the activities that amateur radio operators can do on the air, once they have earned an amateur radio license.

9.

<u>.</u> .		Scout's Name:
		between the Technician, General, and Extra Class license requirements and
	privileges	
	Technician:	
	General:	
	Extra Class:	
	Extra Class:	
	Francis rub a adminis	
ı	Explain who adminis	ters amateur radio exams.
1		
3.	Explain at least five (Q signals or amateur radio terms.
<u> </u>		
\ \ \ !-	Explain at least five (Q signal or Term	Q signals or amateur radio terms. Explanation
 - -		
 - -		
). 		

Radio

Radio		Scout's Name:
4.	Explain how you woul	Id make an emergency call on voice or Morse code.
5.	Explain the difference	es between handheld transceivers and home "base" transceivers.
	Handheld	
	Base	
	Explain the uses of m	obile amateur radio transceivers and amateur radio repeaters.
	Transceivers:	•
	Repeaters:	

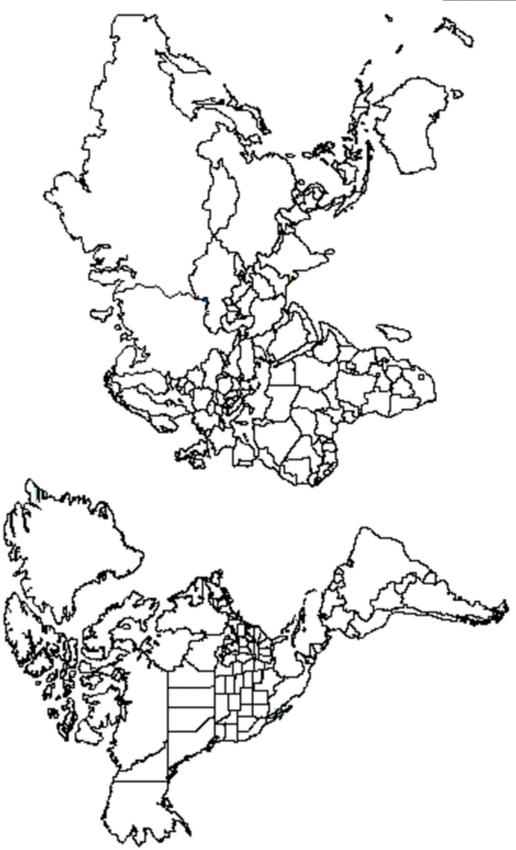
Radio		Scout's Name:
	☐ 6.	Using proper call signs, Q signals, and abbreviations, carry on a 10-minute real or simulated amateur radio contact using voice, Morse code, or digital mode. (Licensed amateur radio operators may substitute five QSL cards as evidence of contacts with five amateur radio operators. Properly log the real or simulated ham radio contact, and record the signal report.)
□ b.	Radio B	roadcasting
_		Discuss with your counselor FCC broadcast regulations. Include power levels, frequencies, and the regulations for low-power stations.
	_	
	<u> </u>	Prepare a program schedule for radio station "KBSA" of exactly one-half hour, including music, news, commercials, and proper station identification
		Record your program on audiotape or in a digital audio format using proper techniques.
	□ 3.	Listen to and properly log 15 broadcast stations.
	•	Call sign Freq.
		1.
		2.
		3.
		4.
		5.
		6.
		7.
		8

Scout's Name: Radio 9. 10. 11. 12. 13. 14. 15. Determine the program format and target audience for five of these stations. Call Sign **Program Format Target Audience** 1. 2. 3. 4. 5. 4. Explain to your counselor at least eight terms used in commercial broadcasting, such as segue, cut, fade, continuity, remote, Emergency Alert System, network, cue, dead air, PSA, and play list. Segue: ☐ Cut: Fade: Continuity: Remote: Emergency Alert System: Network:

	Cue:	
	_	
	Dead Air:	
	□ -a.	
	∐ PSA:	
	☐ Playlist·	
'	raylot.	
		counselor alternative radio platforms such as internet streaming, satellite radio, and
1 .	Listen across sev and at least one p or web-based ma	eral shortwave bands for four one-hour periods - at least one period during daylight hours period at night. Log the stations properly and locate them geographically on a map, globe,
	Shortwa	Dead Air: PSA: Playlist: 6. Discuss with your podcasts. Shortwave and Medium-Variable and at least one por web-based ma

Comp vere	pare your daytime and nigh loudest during each sessio	ttime shortwave lo	gs; note the freque	ncies on which you	r selected sta
xpla	in the differences in the sig	nal strength from	one period to the n	ext.	
			<u>·</u>		
	pare your medium-wave bro ocation only during the nig		s and explain why	some distant statio	ns are heard a

Radio Scout's Name: __ Demonstrate listening to a radio broadcast using a smartphone/cell phone. Include international broadcasts in your demonstration. ☐ d. Amateur Radio Direction Finding Describe amateur radio direction finding and explain why direction finding is important as both an activity and in competition. Describe what frequencies and equipment are used for ARDF or fox hunting... ☐ 3. Build a simple directional antenna for either of the two frequencies used in ARDF. ☐ 4. Participate in a simple fox hunt using your antenna along with a provided receiver. ☐ 5. Using your receiver, show on a map how you located the "fox."



Requirement resources can be found here:

http://www.meritbadge.org/wiki/index.php/Radio#Requirement resources

Important excerpts from the Guide To Advancement - 2015, No. 33088 (SKU-620573)

[1.0.0.0] — Introduction

The current edition of the *Guide to Advancement* is the official source for administering advancement in all Boy Scouts of America programs: Cub Scouting, Boy Scouting, Versity Scouting, Venturing, and Sea Scouts. It replaces any previous BSA advancement manuals and previous editions of the *Guide to Advancement*.

[Page 2, and 5.0.1.4] — Policy on Unauthorized Changes to Advancement Program

No council, committee, district, unit, or individual has the authority to add to, or subtract from, advancement requirements. There are limited exceptions relating only to youth members with special needs. For details see section 10, "Advancement for Members With Special Needs".

[Page 2] — The "Guide to Safe Scouting" Applies

Policies and procedures outlined in the *Guide to Safe Scouting*, No. 34416, apply to all BSA activities, including those related to advancement and Eagle Scout service projects.

[7.0.3.1] — The Buddy System and Certifying Completion

A youth member must not meet one-on-one with an adult. Sessions with counselors must take place where others can view the interaction, or the Scout must have a buddy: a friend, parent, guardian, brother, sister, or other relative—or better yet, another Scout working on the same badge—along with him attending the session. If merit badge counseling or instruction includes any Web-based interaction, it must be conducted in accordance with the BSA Social Media Guidelines (http://www.scouting.org/Marketing/Resources/SocialMedia). For example, always copy one or more authorized adults on email messages between counselors and Scouts.

When the Scout meets with the counselor, he should bring any required projects. If these cannot be transported, he should present evidence, such as photographs or adult verification. His unit leader, for example, might state that a satisfactory bridge or tower has been built for the Pioneering merit badge, or that meals were prepared for Cooking. If there are questions that requirements were met, a counselor may confirm with adults involved. Once satisfied, the counselor signs the blue card using the date upon which the Scout completed the requirements, or in the case of partials, initials the individual requirements passed. Note that from time to time, it may be appropriate for a requirement that has been met for one badge to also count for another. See "Fulfilling More Than One Requirement With a Single Activity," 4.2.3.6.

[7.0.3.2] — Group Instruction

It is acceptable—and sometimes desirable—for merit badges to be taught in group settings. This often occurs at camp and merit badge midways, fairs, clinics, or similar events. Interactive group discussions can support learning. The method can also be attractive to "guest experts" assisting registered and approved counselors. Slide shows, skits, demonstrations, panels, and various other techniques can also be employed, but as any teacher can attest, not everyone will learn all the material.

There must be attention to each individual's projects and his fulfillment of *all* requirements. We must know that every Scout —actually and *personally*— completed them. If, for example, a requirement uses words like "show," "demonstrate," or "discuss," then every Scout must do that. It is unacceptable to award badges on the basis of sitting in classrooms *watching* demonstrations, or remaining silent during discussions.

It is sometimes reported that Scouts who have received merit badges through group instructional settings have not fulfilled all the requirements. To offer a quality merit badge program, council and district advancement committees should ensure the following are in place for all group instructional events.

- A culture is established for merit badge group instructional events that partial completions are acceptable expected results.
- A guide or information sheet is distributed in advance of events that promotes the acceptability of partials, explains how merit badges can be finished after
 events, lists merit badge prerequisites, and provides other helpful information that will establish realistic expectations for the number of merit badges that
 can be earned at an event.
- Merit badge counselors are known to be registered and approved.
- Any guest experts or guest speakers, or others assisting who are not registered and approved as merit badge counselors, do not accept the responsibilities
 of, or behave as, merit badge counselors, either at a group instructional event or at any other time. Their service is temporary, not ongoing.
- Counselors agree to sign off only requirements that Scouts have actually and personally completed.
- Counselors agree not to assume prerequisites have been completed without some level of evidence that the work has been done. Pictures and letters from
 other merit badge counselors or unit leaders are the best form of prerequisite documentation when the actual work done cannot be brought to the camp or
 site of the merit badge event.
- There is a mechanism for unit leaders or others to report concerns to a council advancement committee on summer camp merit badge programs, group
 instructional events, and any other merit badge counseling issues—especially in instances where it is believed BSA procedures are not followed. See
 "Reporting Merit Badge Counseling Concerns," 11.1.0.0.
- There must be attention to each individual's projects and his fulfillment of all requirements. We must know that every Scout—actually and personally—completed them.

It is permissible for guest speakers, guest experts, or others who are not merit badge counselors to assist in the counseling process. Those providing such assistance must be under the direction of a registered and approved counselor who is readily available onsite, and provides personal supervision to assure all applicable BSA policies and procedures—including those related to BSA Youth Protection—are in place and followed.

[7.0.3.3] — Partial Completions

A Scout need not pass all the requirements of one merit badge with the same counselor. It may be that due to timing or location issues, etc., he must meet with a different counselor to finish the badge. The Application for Merit Badge has a place to record what has been finished—a "partial." In the center section on the reverse of the blue card, the counselor initials for each requirement passed. In the case of a partial completion, the counselor does not retain his or her portion of the card. A subsequent counselor may choose not to accept partial work, but this should be rare. A Scout, if he believes he is being treated unfairly, may work with his unit leader to find another counselor. An example for the use of a signed partial would be to take it to camp as proof of prerequisites. Partials have no expiration except the Scout's 18th birthday. Units, districts, or councils shall not establish other expiration dates for partial merit badges.

[7.0.4.8] — Unofficial Worksheets and Learning Aids

Worksheets and other materials that may be of assistance in earning merit badges are available from a variety of places including unofficial sources on the Internet and even troop libraries. Use of these aids is permissible as long as the materials can be correlated with the current requirements that Scouts must fulfill. Completing "worksheets" may suffice where a requirement calls for something in writing, but this would not work for a requirement where the Scout must discuss, tell, show, or demonstrate, etc. Note that Scouts shall not be required to use these learning aids in order to complete a merit badge.